

## Magellan Care Guidelines

**Idaho Provider Training** 



### Agenda – Magellan Care Guidelines

- Clinical review guidelines overview
- Considerations for use
- Components of clinical review guidelines







## Learning Objectives:

- Review the definition of medical necessity criteria for the Idaho Behavioral Health Plan (IBHP).
- Outline the different types of clinical review guidelines for the IBHP.
- Explain the rationale and need for the use of clinical review criteria in the IBHP.



#### Meet your Magellan team

#### **Clinical**

Jennifer Bly, RN

Director, Clinical/Care Navigation

#### **Provider Training**

Heather McCollum, LCSW

Director, Learning & Development

Lea Bush, LCSW, MPA
Clinical Trainer

Katherine Powers, LCSW
Clinical Trainer

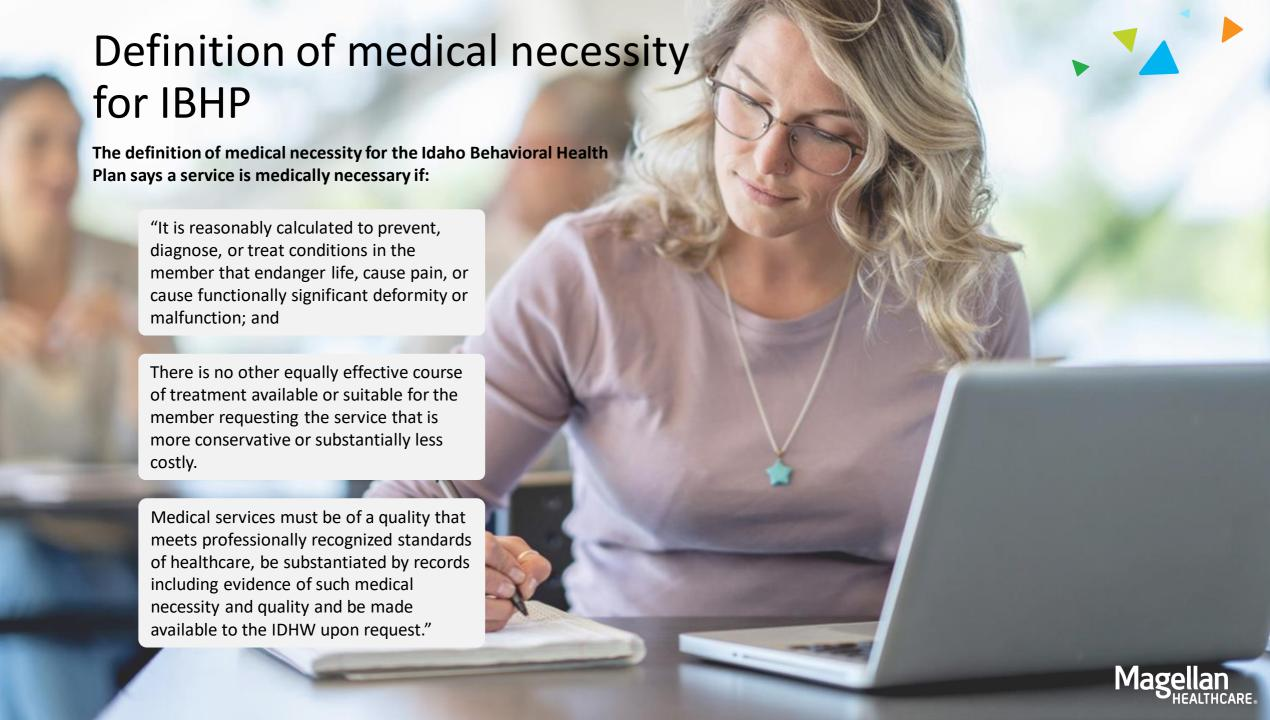


## Magellan clinical review philosophy









### Clinical Review Guidelines



## Purpose of clinical review guidelines

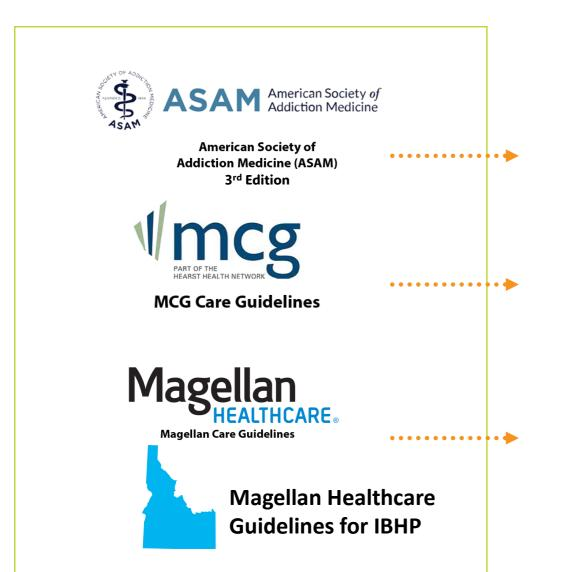






#### Clinical review guidelines planned for use




















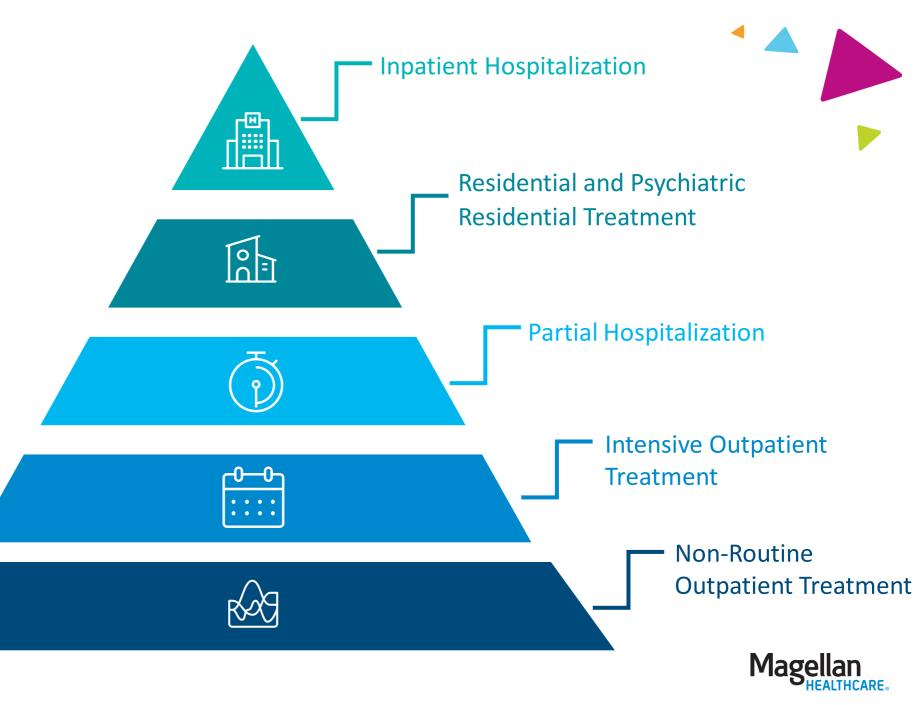
### Levels of Care and Considerations



#### Levels of care

#### **Assess:**

- ☐ Risk
- ☐ Symptoms
- Right place for member
- ☐ Right time for member



### Levels of care & clinical review guidelines



# Facility/level of care Clinical review guidelines

Inpatient Mental Health: Hospital

Inpatient Mental Health:
Institution for Mental Diseases (IMD)

4.0 Medically Managed Intensive Inpatient
Services

Modified MCG Care Guidelines

Modified MCG Care Guidelines

American Society of Addiction Medicine (ASAM),
3<sup>rd</sup> ed.

3.7 Medically Monitored High Intensity
Inpatient Services

ASAM, 3<sup>rd</sup> ed.

3.5 Clinically Managed Medium Intensity Residential Services

ASAM, 3<sup>rd</sup> ed.

## Magellan Healthcare Guidelines for IBHP



## Magellan Healthcare Guidelines for IBHP

- ✓ Unique to IBHP services
- Developed collaboratively
- ✓ Based on nationally recognized standards
- Driven by research and evidence-based methods



#### Magellan Healthcare Guidelines for IBHP



#### IBHP Specific Magellan Healthcare Clinical Review Guidelines include:

- Behavioral Modification and Consultation
- Early Serious Mental Illness (ESMI)
- Family Peer Support
- High-Fidelity Wraparound for Idaho Wraparound Intensive Services (WInS)
- Homes for Adult Rehabilitation Treatment (HART)
- Homes for Adult Rehabilitation Treatment (HART) -Specialized One to One
- Intensive Home and Community Based Services
- Parenting with Love and Limits (PLL)
- Safe & Sober Housing (SSH) and Enhanced SSH (ESSH)
- Substance Use Disorder (SUD) Recovery Services Child Care
- Psychological Testing
- Neuropsychological Testing
- Transcranial Magnetic Stimulation Treatment



#### **ASAM Guidelines**

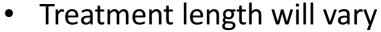


#### ASAM criteria guiding principles









- Failure history does not guide
- Continuum in levels of care
- Redefines "addiction"



#### **ASAM Criteria Multidimensional Assessment**



| Dimension 1 | > | Acute intoxication and/or withdrawal potential |
|-------------|---|--|
|-------------|---|--|

- Dimension 3 Emotional, behavioral or cognitive conditions and complications
- Dimension 5 Relapse, continued use, or continued problem potential
- Dimension 6 Recovery / living environment



#### ASAM guidelines in the IBHP





4.0 Medically Managed Intensive Inpatient Services



3.7 Medically
Monitored Intensive
Inpatient Services



3.5 Clinically Managed
High-Intensity
Residential Services
(adult)



3.3 Clinically Managed
Population-Specific
High-Intensity
Residential Services



3.1 Clinically Managed Low-intensity Residential Services



2.5 Partial
Hospitalization
Services



2.1 Intensive
Outpatient Services



#### MCG Guidelines



## MCG guidelines





#### Risk

- Danger to self or others
- Include ideation, plan, and/or attempt

#### **Behavioral health symptoms**

- Severity of symptoms
- Severe impact of the symptoms

#### Right time for member

- Necessary, appropriate, and not feasible at a lower level of care
- Willing to engage

#### **Right place for member**

• Patient can get better at current level of care



## MCG guidelines

#### MCG guidelines used in the IBHP will include:

- Adult Peer Support, Peer Recovery Coaching and Youth Peer Support
- Assertive Community Treatment
- Day Treatment
- Eating Disorders
- Electroconvulsive Therapy
- Inpatient Behavioral Health
- Intensive Outpatient Program Behavioral Health
- Outpatient Behavioral Health
- Partial Hospital Behavioral Health
- Residential Behavioral Health
- Targeted Case Management





Do you have any

## **Questions?**



